



| WELCOME | 4 |
|--|----------|
| AERATION | 6 |
| Verti-Drain® 2519 | 8 |
| Vetri-Drain® 1513 & 1517 Verti-Drain® 7212 & 7215 | 10 12 |
| Verti-Drain® 7316 & 7416 | 14 |
| Verti-Drain® 7521 & 7626 | 16 |
| Verti-Drain® 2216 Vetri-Drain® accessories | 18 19 |
| Carrier | 20 |
| Verti-Quake® 2516 & 2521 Verti-Core III | 22 24 |
| Level-Spike 1700 | 26 |
| Easy-Core 104 | 27 |
| OVERSEEDING | 28 |
| Speedseed | 30 |
| Overseeder 3D Multi-Seeder | 32 34 |
| Speedseed Walk Behind | 36 |
| Cultipack Seeder | 37 |
| TOPDRESSING | 38 |
| Rink 1210 & 1205 & 1010 & 1005 Rink 1520 & 1622 | 40 42 |
| Rink SP950 & H620 & TB950 & H1500 | 42 44 |
| Rink DS1600 | 46 |
| Rink DS800 & Rink DS1200 Rink DS3100 & Rink 3800 | 48 49 |
| SCARIFICATION & SWEEPING | 50 |
| Verti-Cut | 52 |
| Multi-Sport | 54 |
| Verti-Rake 200 Turf-Tidy 3000 | 55 56 |
| Scarifier S510 | 58 |
| REMOVAL & BRUSHING | 60 |
| Top-Brush 6000 | 62 |
| Speed-Brush Dragmats | 64 65 |
| TURF RENOVATION & LANDSCAPING | 66 |
| Vibra-Sandmaster | 68 |
| Blecavator | 70 |
| Multivator 1800 | 72 73 |
| Power Box Rake 800 Laser-Grader | 73 74 |
| SYNTHETIC TURF | 76 |
| Speed-Clean | 78 |
| Base-Rake | 79 |
| Verti-Top Eliminator | 80 82 |
| Combi-Groom | 83 |
| Verti-Comb | 84 |
| RTC Plus Verti-Broom | 85 86 |
| MEASURING | 87 |
| | |



their quest to enhance turf growth, even in challenging environments. This piece of turf maintenance equipment has revolutionized soil aeration techniques across the globe.

It all began in the late '70s when two friends, Cees de Bree, and Arie-Jan de Ridder, pondered how to find a solution to remove excess water from the turf surface with a more efficient machine. instead of ground staff and volunteers using hay forks. They realised that it might be possible to modify an existing cultivating machine, laying the foundation for the first mechanical aerator mounted onto a tractor, known as the Verti-Drain[®]. First demonstrations were done at local sports clubs where the aerator was proven, and improvements to the soil profile were acknowledged. Soon after, Redexim was founded and started international sales via partners around the world. The aerator became widely used on golf courses, football fields, race tracks, rugby pitches, and many more turf surfaces.



One of Redexim's first Verti-Drain® models in the early '80s. Verti-Drain[®] is a brand name, but due to its popularity has become an eponym for the operation of opening the ground.

of market demands, specific working conditions, and customer preferences. Over the years, the Verti-Drain® has been accompanied by a comprehensive range of other industry-leading machines, including overseeders, top dressers, renovation equipment, landscaping machines, and a full suite of machinery for synthetic turf maintenance.

We provide exceptional after-sales and service programs, which encompass a worldwide distribution network with trained professionals capable of servicing Redexim products. This guarantees the availability of spare parts to keep your equipment running smoothly and minimizes potential downtime in case issues arise.

In 2021, the second generation of the De Bree family assumed control of the business. Today, Cees de Bree's son, Herman, and daughter, Justine form the board of the Redexim group with its headquarters in the Netherlands and offices in the United States, United Kingdom, and Australia.

Article in magazine 'The Golf Course' from August 1989 featuring the Verti-Drain® is in regular use at St. Andrews.

In the coming years, we remain committed to investing in the development of cost-effective machinery, partner training programs, and much

You have the new brochure in front of you and we welcome you to explore our extensive product portfolio on the next pages.

Best wishes, Team Redexim



One of the challenges faced by the turf care professional is the battle against compaction. Plants have certain basic requirements if they are to thrive; food, water, warmth and light, and in addition they require oxygen within the root zone. Creating space in the soil is essential to provide pathways through which water, air and the plant roots can easily move through.

Compaction exists within the soil structure when it has been forced together; causing the air gaps and pockets to close. When compaction develops, the micro-environment within the soil begins to go into decline causing anaerobic conditions to develop within the soil. The Redexim range of aerators offers solutions to decompact the soil and rectify the issue of compaction thus creating the best possible conditions for the grass plant to grow resulting in a healthier, more resilient turf surface.

6

VERTI-DRAIN® 2519

THE FASTEST BY FAR

The all-new Verti-Drain® 2519 combines robustness with versatility. This high-speed model can achieve a maximum working depth of 250 mm (10") with a range of tines, while offering unrivalled productivity; this makes the 2519 the obvious choice for applications where agility and productivity are key.



The 2519 is well suited to all sport surface types, the high-output and tine options make it the obvious choice when speed and precision is a must.

How this works

The Verti-Drain® decompacts and aerates soil with tines which are inserted into the ground and then kick to lift and shatter compaction in the soil in a uniform manner. This breaks up compaction and create space in the soil profile for air, water, and grass plant roots while leaving little trace on the surface thanks to the rear roller.







Unique drawrod design to give speed and precision.



Belt driven for speed.




Storage legs for easy mounting and dismounting.

Verti-Drain® 2519 111.251.904 Working width 1.95 m (76.7") 900 kg (1984 lbs) Max. Working depth 250 mm (10") Tractor required Min. lifting capacity 610mm 920 kg (2028.25 lbs) behind the lifting eyes



Verti-Drain® 2519 Verti-Drain® 2519







Belt driven for speed

The belt drive system transfers power with minimal noise while reducing weight.

The lightweight Verti-Drain® 1513 and 1517 can work to a depth of 150 mm (6") and is well suited to sensitive turf surfaces. The belt driven machine operates a high speed while giving a neat and consistent hole pattern. An optional rear roller can be added to smooth the surface and leave a neat finish.



Leightweight and compact

To give versatility on a range of surfaces and tractors.



High Speed

With a high-output, the 15 Series helps get the job done quicker without comprising performance.

The compact 15 series can be utilised in a range of applications thanks to the neat chassis dimensions.





| | Verti-Drain® 1513 | Verti-Drain® 1517 |
|---|-------------------|-------------------|
| SKU | 111.215.013 | 111.215.017 |
| Working width | 1.32 m (52") | 1.76 m (69") |
| Weight | 425 kg (937 lbs) | 520 kg (1146 lbs) |
| Max. Working depth | 150 mm (6") | 150 mm (6") |
| Tractor required | 25 hp | 28 hp |
| Min. lifting capacity 610mm behind the lifting eyes | 500 kg (1102 lbs) | 600 kg (1322 lbs) |

10 Verti-Drain[®] 1513 & 1517 Verti-Drain[®] 1513 & 1517

VERTI-DRAIN® 7212 & 7215

LIGHTWEIGHT AREATION

The Verti-Drain® 7215 and 7212 are well suited to lower hp tractors. These compact yet capable models allow for aeration to a depth of 25 cm (10") on more sensitive of turf areas. The 7215 is particularly popular on golf tees, greens and approaches due to its nimbleness, while the 7212 is popular on hard to reach areas due to its overall dimensions while maintaining all the features of larger Verti-Drain aerators.





Tine head with mutiple tine options.



Easy to adjust heave.



Lightweight

The 72 series is well suited to sensitive turf areas thanks to its twin rollers and working depths.



Compact tractor

The lightweight design of the 72 series allows it to work on smaller tractors therefore reducing the its impact on the turf surface.





| | Verti-Drain® 7212 | Verti-Drain® 7215 |
|---|-------------------|-------------------|
| SKU | 7212 | 7215 |
| Working width | 1.2 m (48") | 1.56 m (61") |
| Weight | 470 kg (1030 lbs) | 550 kg (1210 lbs) |
| Max. Working depth | 250 mm (10") | 250 mm (10") |
| Tractor required | 18 hp | 25 hp |
| Min. lifting capacity 610mm behind the lifting eyes | 570 kg (1250 lbs) | 700 kg (1540 lbs) |

12 Verti-Drain® 7212 & 7215 Verti-Drain® 7212 & 7215







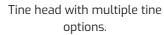




Ideal for a range of surfaces

The versatility of the 73 and 74 series makes them the obvious choice for turf managers, thanks to their strength and size.







Easy to adjust heave.

Verti-Drain® 7416

The Verti-Drain® 7316 is a very popular option, thanks to its output and versatility it is well suited to a range of surface types across a range of sports turf surfaces. The Verti-Drain® 7416 offers additional working depth should it be required. The integrated rear rollers on both models ensure the ground is left neat and ready for play.



All Verti-Drain machines have the ability to heave. T this crucial part of the areation process lifts the soil to break compaction and create root space for the plant.



Verti-Drain® 7316

| 7316 | 7416 |
|-------------------|---|
| 1.6 m (63*) | 1.6 m (63") |
| 670 kg (1480 lbs) | 870 kg (1914 lbs) |
| 300 mm (12") | 350 mm (14") |
| 28 hp | 35 hp |
| 825 kg (1360 lbs) | 1050 kg (2310 lbs) |
| | 1.6 m (63") 670 kg (1480 lbs) 300 mm (12") 28 hp |



eyes


VERTI-DRAIN® 7521 & 7626

DEPTH AND STRENGTH COMBINED

The Verti-Drain® 7521 is popular with contractors and golf clubs in part due to its ability to accept a large range of tines for different applications. The 7626 is the largest Verti-Drain® in the range, with a heavy-duty gearbox and hydraulic depth control to allow for working depth changes on the move. It is well suited to the toughest of soil conditions. Both models are capable of working to 400 mm (16") deep.



The largest of machines in the Verti-Drain® range give unrivaled performace both in terms of ouput and working depth.



Hydraulic depth control



Extra heavy duty gearbox



Easy to adjust heave





Heavy Duty

The 7626 features a heavy duty gearbox and increased

strength in key areas to cope with the toughest conditions.

Ground Coverage

The output of 7521 and 7626 makes them an ideal

choice for contractors looking to achieve depth and

performance.

| | Verti-Drain® 7521 | Verti-Drain® 7626 |
|---|--------------------|--------------------|
| SKU | 7521 | 7626 |
| Working width | 2.1 m (83") | 2.6 m (102") |
| Weight | 1375 kg (3025 lbs) | 2010 kg (4431 lbs) |
| Max. Working depth | 400 mm (16") | 400 mm (16") |
| Tractor required | 55 hp | 65 hp |
| Min. lifting capacity 610mm behind the lifting eyes | 1650 kg (3600 lbs) | 2300 kg (5070 lbs) |

16 Verti-Drain® 7521 & 7626 Verti-Drain® 7521 & 7626



VERSATILE AREATION

The robust Verti-Drain[®] 2216 is a highspeed unit, capable of handling a 24 mm (1") diameter tine and working to depths of 22 cm (9"). Thanks to its heavy-duty construction, the 2216 is ideal for a range of creation applications where durability and speed is key.

Verti-Drain® 2216 SKU 111.122.016 Working width 1.6 m (63") 840 kg (1851 lbs) Weight Max. Working depth 225 mm (9") 45 hp Tractor required Min. lifting capacity 610mm 1050 kg (2314 lbs)

Will work with 24 mm (1") Ø tines

in minimal time.

Thanks to its heavy duty construction, the 2216 will accept ø 24 mm tines to give more intensive areation.



Optional hydraulic depth control

Giving the operator the ability to alter working depth from their seat to ensure maximum results on the move.





VERTI-DRAIN® ACCESSORIES

Add value to your Verti-Drain® with accessories to save time and give additional functionality all in one pass.



Wheel Kit

A retro-fit bogie wheel system is available for easy transport. This also means that a tractor with less lift capacity is required.



Turf Hold Down Fingers

The Turf Hold Down Fingers ensure that, when deep-tining or coring, there is no danger of damage to the turf even with a shallow root system.



Multi Tine Head

These ø 5 mm tines are well suited for overseeding or light summer aeration, making the most of irrigation.



Needle Tine Head

ø 8 mm needle tines, also known as pencil tines, can be one of the least disruptive cultural practices ued on greens.

Windrow Kit

The Windrow Kit aligns the cores for easy collection.



Core Collector

The Core Collector uses a special two stage collecting system. A flexible rubber flap gathers the cores Behind is a row of ground following aluminium fingers to ensure that all material is collected without the risk of damage to the turf.



Rotating Brush

A powered rotating brush can be added in place of the rear roller. This can be used to sweep sand into the newly created holes or stand the grass up after aeration.



Rocket Tines

Rocket tines for the 76-series are used if a large amount of sand needs to be introduced into the topsoil. After topdressing has been spread, these thick tines "push" the sand into the soil.



18 Verti-Drain® 2216 Verti-Drain® accessories





The unique Carrier is a multi-function tool carrier, designed to work with a variety of implements such as 1513

Verti-Drain®, seeders, verti-cutter and many more implements. The 31 hp engine and hydrostatic transmission makes the Carrier easy to operate while maintaining a high work output.

3WD

All wheel drive

To ensure constant performance whatever the terrain.



Tractor free areation

To a depth of 150 mm (6") with heave when the Verti-Drain® 1513 is mounted to the Carrier.



Hydrostatic transmission

Very easy to operate and enables variable speed.

The Carrier can operate a range of Redexim implements.

| 5101 | Carrier |
|--|---------------------|
| SKU | 151.137.000 |
| Weight | 618 kg (1362.5 lbs) |
| Engine | B&S 31 hp |
| Min. lifting capacity 610mm behind the lifting eyes | 475 kg (1047 lbs) |
| Working speed | 3.8 km/h (2.4 mph) |
| Drive type | hydrostatic |

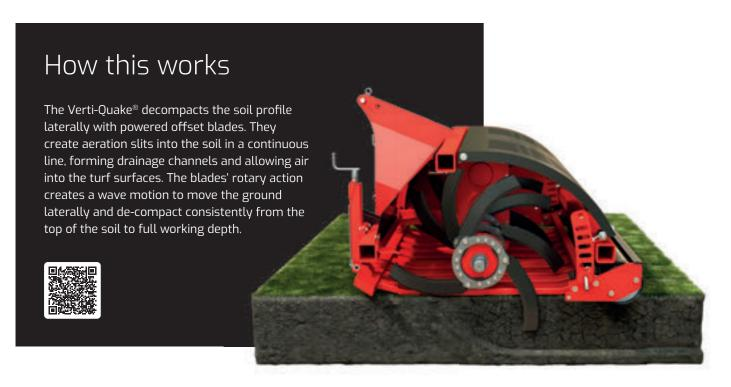




CREATE DRAINAGE CHANNELS WITH LINEAR AERATION



The Verti-Quake® de-compacts the soil profile with powered offset blades. The blades rotary action, combined with the forward speed created a wave motion to move the ground laterally and de-compact consistently from the top of the soil to full working depth with little playing surface disruption due to the adjustable rear roller.





Can be mounted onto the Vibra-Sandmaster

This combination de-compacts and adds surface drainage to the soil profile all in one pass. The vibrating coulters of the Vibra-Sandmaster fill the slits created by the Verti-Quake® with sand to leave minimal surface disruption.

See page 68 and 69 for more info.






| | Verti-Quake® 2516 | Verti-Quake® 2521 |
|---|-------------------|-------------------|
| SKU | 115.251.600 | 115.252.100 |
| Working width | 1.6 m (63°) | 2.1 m (82.7") |
| Weight | 575 kg (1355 lbs) | 690 kg (1355 lbs) |
| Max. Working depth | 250 mm (9.8°) | 250 mm (9.8") |
| Tractor required | 30-45 hp | 35-55 hp |
| Min. lifting capacity 610mm behind the lifting eyes | 750 kg (1653 lbs) | 850 kg (1873 lbs) |

22 Verti-Quake® 2516 & 2521 Verti-Quake® 2516 & 2521

VERTI-CORE III

TAKING CORING TO THE NEXT LEVEL

The punch-action of the Verti-Core III quickly cores turf surfaces, while hold-down plates ensures no damage is caused to the surface in the process. Its belt drive systems ensure a high work-rate and neat hole pattern. The working depth can be easily adjusted as required by ground conditions and operators.



Turf fingers hold down grass to ensure no damage through pulling.



Easy depth adjustment.



High speed coring

With working speeds up to 3.6 km/h (2.4 mph) at a hole spacinng of 110 mm (4.3") and a tractorspeed of 540 rpm, the Verti-Core III is one of the fastest aerators on the market.





VERTI-CORE 1600 \$



| Verti-Core III 1600 | Verti-Core III 2100 |
|---------------------|---------------------|

| SKU | 114.160.000 | 114.210.002 |
|---|--------------------|--------------------|
| Working width | 1.6 m (63") | 2.1 m (83") |
| Weight | 846 kg (1865 lbs) | 1022 kg (2253 lbs) |
| Max. Working depth | 100 mm (4") | 100 mm (4") |
| Tractor required | 45 hp | 55 hp |
| Min. lifting capacity 610mm behind the lifting eyes | 1000 kg (2205 lbs) | 1250 kg (2755 lbs) |



OUICKLY OPENING UP THE SURFACE

The Level-Spike is a fast and proven machine for the creation of aeration slits to aid drainage and allow air into turf surfaces. The Level-Spike can achieve a maximum depth of 25 cm / 10" and as a range of optional knives to alter the slit pattern including hollow tines to pull cores.

| | Level Spike 1700 |
|---|-------------------|
| SKU | 113.170.000 |
| Working width | 1.8 m (72") |
| Weight | 405 kg (890 lbs) |
| Max. Working depth | 250 mm (10") |
| Tractor required | 35 hp |
| Min. lifting capacity 610mm behind the lifting eyes | 500 kg (1100 lbs) |





COMPACT CORING

The Easy-Core is a pedestrian punchaction aerator suited to small areas and places with restricted access. The strong construction give the machine weight for tougher conditions, so no add-on weights are required. The cover is removable in one piece, offering ease of maintenance.





Compact dimension

Thanks to the neat design of the Easy-Core it can pass through gateways with ease. The easyto-fold handles make transporting and storing convenient and simple.



Range of tines available

A range of tines is availble for this walk-behind aerator. The coring tines rapidly remove soil to aid de-compaction while optional solid tines can be fitted should soil conditions require. A simple, durable screw in design makes service quick and easy.





26 Level-Spike 1700 Easy-Core 104 27



The Redexim range of seeders are engineered to perform every time. When sowing seed it is important that it is applied at the correct rate to ensure good coverage without overcrowding and impeding growth. Thanks to their easy-to-adjust metering system Redexim seeders deliver the exact amount of seed directly into the seedbed at the correct depth for optimum germination. The choice of seeding system is yours, whether it is the disc seeder for overseeding or the Speedseed dimple seeder for random dispersal seeding or the Multiseeder with its pivoting front roller carriage for undulating ground. Whichever you choose, placing the seed into the soil to protecting the it from birds, footfall and weather to guarantee germination and a successful seeding programme is what the Redexim seeders do.

28



The Speedseed models are ideal to overseed large areas quickly. The individual conical ring sections create seed pockets in the soil in which seed is accurately delivered, the holes are then closed with the roller: the additional spike rear roller increases the holes to 1840 per m2. The Speedseed is also available as selfpropelled version, powered by a 6.5 hp engine and a mechanical drive with a forward speed up to 5 km/h.

How this works

The Speedseed is a dimple seeder that creates seed pockets in the soil thanks to the conical spikes on the front roller. The seed is metered out of the hopper and dropped onto the surface, where it is brushed-in before the rear roller closes the holes to allow germination to commence. This seeding method is ideal if you want to overseed large areas quickly.








IT SAYS

Optional weights can be added for harder ground conditions.



IT DOES WHAT

Adjustable seed gate to cater for mulitple seed types.



Individual rings allow slight turns and rings can be replaced individualy.

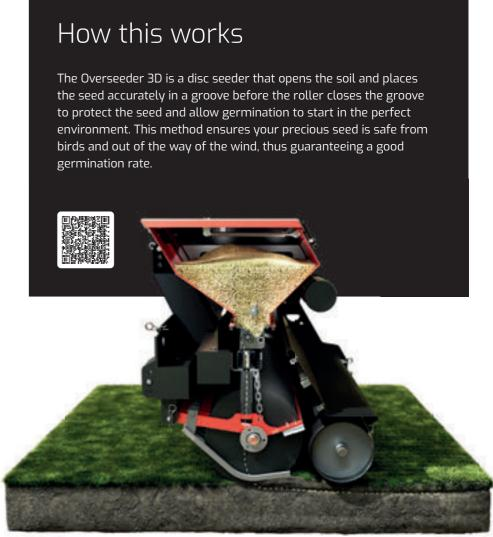






| | Speedseed 1100 | Speedseed 1500 | Speedseed 2000 |
|--------------------------------------|------------------------------|-------------------------------|-------------------------------|
| SKU | 124.120.004 | 124.160.006 | 124.210.006 |
| Working width | 1.1 m (43.3") | 1.5 m (59") | 2 m (78.7") |
| Weight | 380 kg (836 lbs) | 468 kg (1030 lbs) | 591 kg (1300 lbs) |
| Hopper capacity | 169 L (5.9 ft ³) | 224 L (7.84 ft ³) | 297 L (10.4 ft ³) |
| Number of holes single spiked roller | 990 m² (783 yd²) | 990 m² (783 yd²) | 990 m² (783 yd²) |
| Tractor required | 20 hp | 30 hp | 40 hp |





The redesigned Overseeder 3D features an all-new seed delivery mechanism with single-point adjustment. The tough discs cut grooves in the soil for seed to be accurately placed before the roller closes the groove to cover the seed. This durable seeder is well suited to a range of surface types.



Easy to clean seed tray system with intergrated calibration unit.



Easy to adjust seed rate gearbox.



Weights can be added to help penetration in tougher conditions.







| Overseeder 3D 1275 | Overseeder 3D 1575 | Overseeder 1575 LV |
|------------------------------|---|--|
| 122.127.502 | 122.157.502 | 122.157.503 |
| 1.2 m (47.2") | 1.58 m (62.2") | 1.58 m (62.2") |
| 698 kg (1539 lbs) | 1184 kg (2610 lbs) | 832 kg (1834 lbs) |
| 212 L (7.5 ft ³) | 276 L (9.7 ft ³ | 276 L (9.7 ft ³) |
| 75 mm (2.9") | 75 mm (2.9") | 75 mm (2.9") |
| 30 hp | 40 hp | 40 hp |
| | 122.127.502 1.2 m (47.2") 698 kg (1539 lbs) 212 L (7.5 ft ³) 75 mm (2.9") | 122.127.502 1.2 m (47.2") 1.58 m (62.2") 698 kg (1539 lbs) 1184 kg (2610 lbs) 212 L (7.5 ft³) 75 mm (2.9") 75 mm (2.9") |



TAKING UNDULATIONS IN ITS STRIDE

The floating twin spike rollers of the Multi-Seeder follow the contours, saturating the surface with small holes. The seed is then accurately distributed onto the surface before an adjustable brush sweeps the seeds into the holes. The rear roller then passed over to cover the seed for germination.



Easy to work with

Gas struts on the lid and rear step make the Multi-Seeder easy to work with when loading seed into the machine. Additionaly, an unused seed can be emptied out of the bottom of the hopper.


The Multi-Seeder works on a range of grass and surface types thanks to its adaptable seed system and floating spiker roller carriage.



Pivotting front carriage is ideal for work on undulationg surfaces.



Easy to adjust seed rate gearboxEasy to adjust seed rate gearbox.



Weights can be added to help penetration in tougher conditions.








| | Multi-Seeder 1200 | Multi-Seeder 1600 | Multi-Seeder 2100 |
|--------------------------------------|------------------------------|------------------------------|------------------------------|
| SKU | 124.120.002 | 124.160.004 | 124.210.004 |
| Working width | 1.2 m (47.2") | 1.6 m (63") | 2.1 m (82.7") |
| Weight | 619 kg (1365 lbs) | 750 kg (1653 lbs) | 922 kg (2033 lbs) |
| Hopper capacity | 150 L (5.3 ft ³) | 200 L (7.1 ft ³) | 270 L (9.5 ft ³) |
| Number of holes double spiked roller | 1918 m² (2294 yd²) | 1918 m² (2294 yd²) | 1918 m² (2294 yd²) |
| Tractor required | 25-48 hp | 35-60 hp | 45-75 hp |



SEEDING WITH EASY MANOEUVRABILITY

The self-propelled Speed-Seed WB is powered by a 6.5 hp engine and a mechanical drive with a forward speed up to 5 km/h. The spiked roller creates holes in the turf surface before seed is dropped. A rear brush sweeps the seed into the mass of holes - leaving a groomed finish.



Rear brush to sweep seed into the holes and leave a good finish.



Adjustable seed rate.


Speedseed Walk Behind

| SKU | 124.060.000 |
|-------------------------------|-----------------------------|
| Working width | 0.6 m (26.6") |
| Weight | 210 kg (463 lbs) |
| Hopper capacity | 75 L (2.6 ft ³) |
| Number of holes single spiked | 990 m² (783 yd²) |





The Cultipack Seeder is ideal for the seeding of smaller or more sensitive areas. The standon chariot is towed by a two-wheel tractor for speed and manoeuvrability. The rings on the tractor create furrows for the seed before the machine accurately distributes seed ready for covering and germination.



Very manouverable seeder, ideal for sensitve areas.



Comfort rear step.



Easy on and off to ensure acurate seed distribution.

Cultipack Seeder

| Cultipack Seeder | |
|---|---|
| SKU | 124.091.000 |
| Working width | 0.91 m (35.83") |
| Weight of seeder ex two- wheel tractor | 325 kg (715 lbs) |
| Hopper capacity | 55 L (1.94 ft ³) |
| Seed control rate | infinitely |
| Suitable tiller with 2 wheels | Honda F560 / MIO F630 or BCS 740 two-wheel tractor |
| | |



36 Speedseed Walk Behind Cultipack Seeder



The introduction of sand or another material into a sports surface has many benefits from improving the soil makeup and protecting the existing plant to creating a seed bed. The challenge faced by turf managers is the adoption of the existing soil type, though this can be managed and adjusted with the introduction of new materials. The accurate spreading of sand with a Redexim top dresser will create a layer on the soil that retains warmth and moisture in the soil, while giving an excellent growing medium for germinating grasses. The introduction of material on a recently aerated surface gives further benefit when the material is brushed into the aeration holes creating long-lasting drainage channels for oxygen and water to pass through to the plant's root system. It is crucial that the top dressing material is evenly distributed to maintain a level and safe playing surface, thanks to the variable spreading of the controls this can be achieved with Redexim top dressers.

38



The Rink 10 and 12 series of brush top dressers can accurately distribute wet or dry material. The powered internal conveyor moves the material to be spread to their rear rotating brush which breaks up and lumps and sprays the material down onto the surface. Thanks to a range of size and mounting options, the 10 or 12 series can be self powered, towed or mounted upon a utility vehicle.

| SKU | 1210 133.121.000 | 1205 133.120.500 |
|----------------------------|----------------------------|--|
| Spreading width | up to 1.8 m (72") | up to 1.8 m (72") |
| Empty weight | 370 kg (815 lbs) | 300 kg (661 lbs) |
| Hopper capacity | 1 m³ (35.3 ft³) | 1 m³ (35.3 ft³) |
| Number of wheels | 4 | 4 |
| Tractor / vehicle required | 25 hp | Toro - Workman, John Deere - Progator, Jacobsen - Cushman Truckster XT |



Adjustable rear spreading brush

The spreading brush can be moved to and from the conveyor belt to cater for different material types and wear.



Pivoting wheel axel

Thanks to the pivoting wheels axels contact is maintained event on undulating surfaces.

| | | 133.100.500 |
|--------------------|--------------------|--|
| Spreading width | un to 15 m (59") | () |
| ' ' | מבי ווו כיו וום נו | up to 1.5 m (59") |
| Empty weight 2 | 270 kg (595 lbs) | 190 kg (418 lbs) |
| Hopper capacity | 0.75 m³ (26.5ft³) | 0.75 m ³ (26.5ft ³) |
| Number of wheels | 4 | none - 3-point hitch version |
| Tractor required 2 | 20 hp | 25 hp |



When productivity is key, the 1520 and 1622 top dressers should be considered. Thanks to their bigger hopper capacity these machines can carry large amounts of material to the spreading area before accurately distributing it. The 1520 has a 1.9 m³ (67 ft³) hopper capacity with a 145 cm (55") spreading width while the 1622 gives a 2.5 m³ (88 ft³) hopper capacity with a 200 cm (79") spreading width.



Heavy Duty

The design and construction of the 1622 and 1520 makes them tough and durable.



Hopper capacity

With up to 2.5 m³ these dressers have the capacity to match your needs.

The large hopper and fast yet accurate emptying of the hopper makes the 1622 an ideal choice for contractors or clients where speed, capacity and precision are a must.



Powered internal conveyor belt

The internal conveyor belt moves to transport the material to the rear brush for accurate spreading whether wet or dry.



Large wheels

The large wheels spread the weight of the machine to prevent marking or damage to the surface.

| | 1520 | 1622 |
|------------------|--|--------------------|
| SKU | 133.152.000 | 133.162.000 |
| Spreading width | up to 1.45 m (55") | up to 2 m (79") |
| Empty weight | 850 kg (1870 lbs) | 1000 kg (2204 lbs) |
| Hopper capacity | 1.9 m ³ (67 ft ³) | 2.5 m³ (88 ft³) |
| Number of wheels | 2 | 2 |
| Tractor required | 25 hp | 35 hp |

42 Rink 1520 & 1622 **43**

RINK SP950, H620, TB950 & H1500

HIGHLY MANOEUVERABLE TOP DRESSING

When smaller areas need to be dressed, the Rink compact range comes into play. The compact H620 is perfect for spreading infill in small areas while the towed TB950 and H1500 give excellent value for money options when simplicity is required. The SP950 is popular with contractors working on small synthetic pitches and with greenkeepers working on golf greens or bowling clubs.





Simple design, robust construction

The design of the Rink H620 and TB950 makes them robust yet simple, making them a good option when performance in tough conditions is a must.



Easy to use due to ergonomic design

The self-propelled SP950 is easy to operate and compact making it an ideal option for working in small areas. Thanks to an impressive turning circle it can be manoeuvred into tight spaces.



| | SP950 | H620 | T8950 | H1500 |
|------------------|---|--|---|-------------------|
| SKU | 133.094.000 | 133.060.000 | 133.094.002 | 133.150.000 |
| Spreading width | up to 0.95 m (37.4") | up to 0.62 m (24.4") | up to 0.95 m (37.4") | up to 1.5 m (59") |
| Empty weight | 250 kg (551 lbs) | 48 kg (105 lbs) | 195 kg (430 lbs) | 180 kg (396 lbs) |
| Hopper capacity | 0.33 m ³ (11.7 ft ³) | 0.06 m ³ (2.1 ft ³) | 0.33 m ³ (11.7 ft ³) | 0.40 m³ (14 ft³) |
| Number of wheels | 6 | 4 | 4 | 4 |
| Tractor required | n.a. | n.a. | 6 hp | 6 hp |

44 Rink 1520 & 1622 Rink SP950, H620, TB950 & H1500

TOP DRESSING

LIGHT ENOUGH FOR GREENS, BIG ENOUGH FOR FAIRWAYS

The D51600 is available with the standard control system or the advanced control option of the Vision X or PotiPro control units which work with the D51600 Hybrid models. Ease of operation and accuracy is guaranteed with the D51600 thanks to unique design and clever features. The D51600 can spread material up to 12 m (472") wide.





Filling plates make the DS1600 easy to load.



Vison X control system gives ultimate user adaptability.



PotiPro control system allows for changes to spreading width and thickness on the move.

The DS1600 is light and nimble enough to be used on greens, tees and approaches while large enough to handle to demands of fairway dressing.

Rink 051600

| Rink 051600 | |
|------------------|--|
| SKU | 133.160.000 |
| Spreading width | 4-12 m (157-472") |
| Empty weight | 1000 kg (2205 lbs) |
| Hopper capacity | 1.6 m ³ (56.5 ft ³) |
| Number of wheels | 4 |
| Tractor required | 35 hp |



46 Rink DS1600 Rink DS1600



THE CHOICE IS YOURS, MOUNTED OR TOWED

The Rink DS800 and DS1200 disc spreaders distribute a range of material, the integrated transport belt moves wet or dry material to the rear of the machine to be spread by the twin discs. The spreading width and thickness can easily be adjusted while the rear door opens and closes automatically to prevent material spillage in transport.

| SKU | Rink 05800 133.080.002 | Rink 05800 Mounted 133.080.000 | Rink 051200 133.120.000 |
|----------------------------|--|--|--|
| Spreading width | up to 12 m (472") | up to 12 m (472*) | up to 12 m (472") |
| Empty weight | 460 kg (1014 lbs) | 420 kg (926 lbs) | 490 kg (1080 lbs) |
| Hopper capacity | 0.8 m ³ (28.3 ft ³) | 0.8 m ³ (28.3 ft ³) | 1.2 m ³ (42.4 ft ³) |
| Number of wheels | 4 | | 4 |
| Tractor / vehicle required | 25 hp | Toro - Workman, John Deere - Progator, Jacobsen - Cushman Truckster XT | 25 hp |



THE KING AMONGST THE TOP DRESSERS

When a large disc spreader is required, the D53100 and D53800 are the perfect choice. The internal conveyor belt moves the material to be spread to the rear of the hopper, where it is placed on the spinning discs for accurate distribution. The D53100 offers a 12 m (472") maximum spreading width with four wheels on a pivoting axle while the D53800 has an impressive 14 m (515") spreading width with two large wheels to spread the weight of the machine evenly.



| | Rink 053100 | Aink 053800 |
|------------------|---|-------------------|
| SKU | 133.300.000 | 133.380.000 |
| Spreading width | up to 12 m (472") | up to 14 m (551") |
| Empty weight | 1300 kg (2866 lbs) | 1800 kg (3968") |
| Hopper capacity | 3.1 m ³ (109.5 ft ³) | 3.8 m³ (134 ft³) |
| Number of wheels | 4 | 2 |
| Tractor required | 45 hp | 60 hp |

48 Rink DS800 & Rink DS1200 Rink DS1200



The removal of undesirable organic matter is crucial to maintain a healthy grass sward. Over time dead and dying material builds up and blocks the path to the soil for air, moisture, and light while it also prevents young grasses from growing upwards. The removal of this material paves the way for new growth creating a more vigorous, uniform, and together more vibrant coverage of grass. The sweeping and collection of unwanted debris is essential in this process as it prevents the buildup of material and reduces the risk of disease or unwanted species gaining a foothold. Redexim offers a broad range of solutions to scarify and collect material from turf.

50

VERTI-CUT

CLEANLY CUTTING THROUGH THATCH

The Verti-Cut series offers deep scarification. The standard 2 mm (0.07") wide blades work to a depth up to 50 mm (1.9"). The front roller not only allows the Verti-Cut to cope with undulations, but also controls the working depth with precision. Blade spacing can be changed on the 1600 and 2000 models with the optional spacer kit.





Various blade spacing options.



Easy to adjust working depth (1600 & 2000).



Easy to adjust working depth (1300).







| | Verti-Cut 1300 | Verti-Cut 1600 | Verti-Cut 2000 |
|------------------|-------------------------------|-------------------------------|-------------------------------|
| SKU | 144.130.000 | 144.160.000 | 144.200.000 |
| Working width | 1.3 m (51.2") | 1.6 m (63") | 2 m (78.7") |
| Weight | 155 kg (342 lbs) | 395 kg (871 lbs) | 430 kg (948 lbs) |
| Blade options | Scarifier blade round 210/3mm | Scarifier blade round 280/3mm | Scarifier blade round 280/3mm |
| Blade spacing | 30 mm (1.18") | 30 mm (1.18") | 30 mm (1.18") |
| Tractor required | 18 hp | 43 hp | 52 hp |



THE MULTITASKER THAT SAVES YOU TIME

The Multi-Sport combination implement tool offers many features in one unit. The integrated slitter, rake, roller and brush can be adjusted to varying depths or taken out of use as conditions require. The Multi-Sport is very popular in sport fields, municipalities and grassroot sport areas.



Implements can be adjusted individually.

Multi-Sport

Working width

Storage stands Tractor required

SKU



Additional weight can be added to the slitter and roller if required.

161.180.000

1.8 m (71") 325 kg (716 lbs) 4 as standard

18 hp










Budget machine to cater for a range of sports

The range of tasks that the Mutli-Sport can complete makes it ideal for those with budget or storage constraints.



VERTI-RAKE 200

QUICK LIGHT RAKE

The Verti-Rake's spring tines work between the grass blades to loosen thatch. The adjustable tine angle allows for the aggression to be altered while the working depth can be further adjusted for perfect results. The Verti-Rake can also be used to create a seed bed before overseeding.





adjustable tine angle

The agression of the tines can be adjusted from the single point adjustment lever making it a fast and easy process.



Sprung rakes

Sprung rakes ensure surface contact can be maintained on undulating surfaces.



| verti-Hake 200 | |
|----------------------|------------------|
| SKU | 161.200.000 |
| Working width | 2.08 m (81.9") |
| Weight | 226 kg (497 lbs) |
| Number of tines | 168 |
| Adjustble tine angle | 48° |
| Tractor required | 18 hp |
| | |



Verti-Rake to be pulled by any vehicle

without the need for three-point-

linkage.

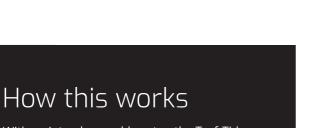
54 Multi-Sport Verti-Rake 200 The Turf-Tidy is a versatile unit, allowing for dethatching, verti-cutting, sweeping or flail cutting. Thanks to the Turf Tidy's fully floating head it can follow the ground contours ensuring accurate cutting and excellent pick-up whatever the terrain or conditions. The hi-tip hopper which reaches 2.17 m (85") can easily be emptied into a trailer or similar.





The Turf Tidy 3000 can also be used as a sweeper

In addition to scarifying and mowing functions, the Turf-Tidy can be used as a sweeper. By mounting a brush kit to the Turf-Tidy the machine is set-up to sweep and collect on a range of surfaces. The brush can be set lightly to prevent damage on the turf surface while collecting. The optional caster wheels should be considered when using the Turf-Tidy as a sweeper on hard surfaces.



With an interchangeable rotor, the Turf-Tidy can be used for a range of applications. A flail rotor can be installed to cut and collect grass, a scarifying rotor should it be necessary to thin out grass or a brush to sweep. The integrated wind paddles on the rotor ensure accurate cutting and excellent pick-up of leaves, pine needles, paper, and grass clippings, all collected and thrown into the hopper, leaving no residue on the surface.





Floating head to manage undulations.



Optional caster wheels for hard surfaces.



High tip at 2.17m (85").

| Turf-Tidy 3000 | |
|------------------|------------------------------|
| SKU | 141.180.010 |
| Working width | 1.8 m (71") |
| Weight | 1528 kg (3369 lbs) |
| Hopper capacity | 3 m³ (106 ft³) |
| Scarifying depth | -30 mm (1.2") |
| Cut height range | 10 mm - 80 mm (0.4"- 3.1") |
| Tractor required | Sweeping: 25 hp / Scarifying |

 $^{^{*}}$ The Turf-Tidy 3000 is also available to order as sweeper (SKU 141.180.011)



56 Turf-Tidy 3000 Turf-Tidy 3000




KNOWN FOR ITS MANOEUVRABILITY AND ROBUSTNESS

The Pedestrian Scarifier S510 is the ultimate professional's machine for the effective removal of thatch and moss in difficult to reach areas. The reliable Honda engine powers the machine with ease while the easy-to-adjust heigh control system makes selecting the correct depth simple and quick.



Compact dimension

The Scarifier S510 can be utilised in difficult-toreach areas with ease thanks to its neat design. The handles are easily foldable, which makes transporting and storing convenient and simple. Additionally, the scraper clears material from the wheels to prevent build-up.



Easy-to-adjust working depth

The working depth can be adjusted with ease and precision by turning the control knob.



Easy to maintain

The easy access blades can be inspected and cleaned easily.



| Jean II 161 Juliu | |
|-------------------|---|
| SKU | 144.051.000 |
| Working width | 0.47 m (18.5") |
| Working depth | up to 30 mm (1.18") |
| Weight | 48 kg (105 lbs) |
| Blade options | Offset blades, thickness 1.2 mm (1/16") / Diamond shape blades, thickness 2.8 mm (1/8") |
| Blade spacing | Standard 30 mm (1.18") / Optional 15 mm (0.59") |



58 Scarifier S510 Scarifier S510



Brushing has formed part of any Turf Managers maintenance regime for many years. The reduction in chemical usage has driven a requirement for other solutions to manage worms and disease. The development of the Redexim range of brushes is in response to requests for equipment to control disease, remove dew, remove worm casts, present the plant for cutting, sweep in top dressing material all while handling the topography of the playing surface. While the concept of brushing is simple, the benefits of this process should not be overlooked especially in the quest for chemical free turf management solutions. The Redexim range of brushes offer multiple solutions in terms of width, performance and vehicle options.

BRUSHING AWAY YOUR CHALLENGES

The Top-Brush 6000 has three independently adjustable brush units. The hydraulically powered brushes float to follow contours and can be rotated in either direction. The Top-Brush is ideal for disease control, general surface preening, precut preparation, and the brushing of top dressing materials.





6 m working width

The unmatched working width of 6 m makes covering fairways and other large grass areas quick and easy.



Rotating brushes

The rotating brushes do not clogg with material even in the toughest of condition.



Exact working depth control

Thanks to the individual controls on each brush section the exact desired working depth can be selected.



1 mm soft brush or 1.8 mm firm brush.



Wings float and pivot to handle undulations.



The Top-Brush makes light work of undulations and is the ideal solution for

chemical free turf management.

Brushes can be rotated in either direction.



| Top-Brush 6000 | |
|---------------------|---|
| SKU | 142.600.002 |
| Working width | 6 m (236") |
| Weight | 613 kg (1352 lbs) |
| Storage & Transport | Folding wing sections for easy transport and storage |
| Brush options | Comes standards with firm brush, soft brush is optional |
| Tractor required | 40 hp |
| | |



62 Top-Brush 6000 Top-Brush 6000

SPEED-BRUSH

A CLEAN SWEEP

The towed Speed-Brush uses land drive to rotate the two independent soft bristle brushes against the direction of travel. The sweeping action works sand and other materials into holes / grass sward making the surface immediately playable. The brushes can be angled to move material inwards.





Adjustable brush pressure and angle.



Workings of the machine inside frame to protect from damage.



Rear feet allow the machine to be stood vertically for transport and storage.





| SKU | Speed-Brush (soft) 142.140.010 | Speed-Brush (hard) 142.140.014 |
|------------------------|---|---|
| Working width | 1.4 m (55.1") | 1.4 m (55.1°) |
| Weight | 181 kg (399 lbs) | 181 kg (399 lbs) |
| Lift mechanism | electrical | electrical |
| Adjustable brush angle | brushes can be set under an angle so that any accumulated material is collected at one side | brushes can be set under an angle so that any accumulated material is collected at one side |
| Type of brush | soft 1 mm brush | firm 1.8 mm brush |
| Vehicle required | 12V connection for the electrical cylinder | 12V connection for the electrical cylind |



LEVEL AND STRIPE YOUR SURFACES

The Redexim range of dragmats are ideal for working material into undulating surfaces. The pockets in the mat hold and move material before depositing it in low areas. The rubber dragmat is perfect for sand and rubber on 3G surfaces while the stainless steel dragmat is perfect for natural turf surfaces.



| Steel | 90x120 cm | 120x180 cm | 180x240 cm | 240x240 cm |
|---------------|----------------|------------------|------------------|-------------------|
| SKU | 148.090.120 | 148.120.180 | 148.180.240 | 148.240.240 |
| Working width | 90 | 120 | 180 | 240 |
| Weight | 10 kg (22 lbs) | 18 kg (39.5 lbs) | 35 kg (77.2 lbs) | 52 kg (114.6 lbs) |
| Rubber | 150x100 cm | 300x100 cm | 300x150 cm | |
| SKU | 148.150.010 | 148.300.010 | 148.300.015 | |
| Working width | 150 | 300 | 300 | |
| | | | | |

64 Speed-Brush Dragmats

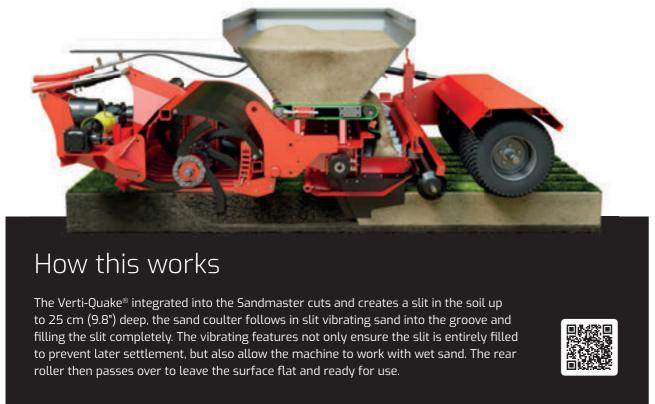


The key to successful renovation is using the correct tools to carry out the task. The Redexim range of products for these projects is broad and will have a solution for any requirement. From the decompaction and stone burying Blecavator to the surface levelling Laser-Grader which can level a surface with immense precision. Specialist seeding operations can also be catered for with the Cultipack Seeder for smaller primary seeding operations or the Multi-Seeder which is a favourite with greenkeepers and contractors to be used for maximum results when overseeding on a range of surface types. The Redexim range has been designed with reliability and longevity in mind to ensure that the most dependable machines are available for renovation and landscaping.


VIBRA-SANDMASTER

DECOMPACTION AND LONGTERM DRAINAGE IN ONE PASS

The Vibra-Sandmaster de-compacts and adds surface drainage to the soil profile all in one pass. Integrated within the Vibra-Sandmaster is the Verti-Quake® 2516, this decompacts and opens the soil to depth of 250 mm (9.8"). Vibrating coulters fill the slits with sand to leave minimal surface disruption.







Neat finish meaning immediate play on the surface.



Adjustable coulter exits ensuring the correct amount of sand is delivered.



Camera to monitor the filling area.



BLECAVATOR

SOIL PREPARATION JUST GOT EASIER

The Blecavator is a one-pass ground preparation tool, cultivating and digging down to 10-18 cm (4"-7") lifting and screening the stones and debris down to between 13-51 mm (0.5"-2") through the adjustable screening tines - burying the stones and debris. The rear roller leaves a neat finish.





Moveable rear packer roller.



Screening fingers can be altered for different material types and finishes.



Levelling bar to created a smooth and level fininsh.



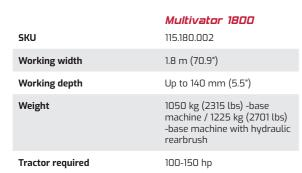


| | Blecavator 145 | Blecavator 210 |
|------------------|---------------------|---------------------|
| SKU | 152.145.002 | 152.210.002 |
| Working width | 1.45 m (57.08") | 2.1 m (82.7°) |
| Working depth | 100 - 180 mm (4-7") | 100 - 180 mm (4-7") |
| Weight | 751 kg (1656 lbs) | 911 kg (2008 lbs) |
| Tractor required | 35-65 hp | 60-90 hp |



RECYCLING AT ITS BEST

The Multivator is a unique sports turf renovation implement carrying out decompacting and top dressing by recycling buried soil / root zone up to the surface and incorporating back into the root structure, saving time and money from importing materials.



Optional rear brush

The powered rear brush evenly spreads the material brought up by the Multivator leaving a neat finish.



6 rows of blades for more soil removal

The 200 mm (7.8") spacing of the blades allows for 6 blade rotors and more material to be removed (45 m² per hectare (54 yd²) at 130 mm (5") depth).



POWER BOX RAKE 800

PREPARING YOUR LANDSCAPE

The Power Box Rake 800 is designed to carry out various tasks including cultivating, raking, levelling and earth moving. The machine is attached to a two-wheel tractor, which drives the rotor with special carbide teeth. The Power Box Rake 800 can be adjusted both to the left and the right to move material as required.





Adjustable control flap to allow material to flow over or be carried with the machine.



Large rear wheels to prevent compaction and follow contours.



Angle can be adjusted to windrow material.

Power Box Rake 800

| SKU | 152.080.000 |
|---------------|---|
| Working width | 0.8 m (31.5") |
| Working depth | 75 mm (3") |
| Weight | 234 kg (202.4 lbs) -Power Box Rake only / 243 kg (515 lbs) Power Box Rake incl. two-wheel tractor) |
| Operation | BCS 740 two-wheel tractor |



72 Multivator 1800 Power Box Rake 800





Adjustable ripping tines

The tines can be lowered into work when required to assist in breaking up firm surfaces.



Dual Pole and vales as standard

The Danfoss dual proportional valves give smooth and consistent control of he height for excellent results.



Replaceable bottom blade

The blade on the bottom of the box is replaceable to ensure the maximum lifespan of the Laser-Grader.

The Laser-Grader can quickly level surfaces by moving material from high to low areas ceating a perfectly flat or graded surfaces as required. The dual proportinal values fitted to all Redexim Laser-Graders as standard ensures smooth operation and perfect finish.



LG1500TPP self contained

The LG1500TPP has its own power source allowing it be to pulled by any vehicle.



Large range of sizes

The Redexim Laser-Graders are available in sizes from 150 cm to 240 cm (60"-95") meaning there is an option to suit all requirements.



Tough construction

Strong materials and heavy duty design mean the Laser-Grader is ready to go straight to

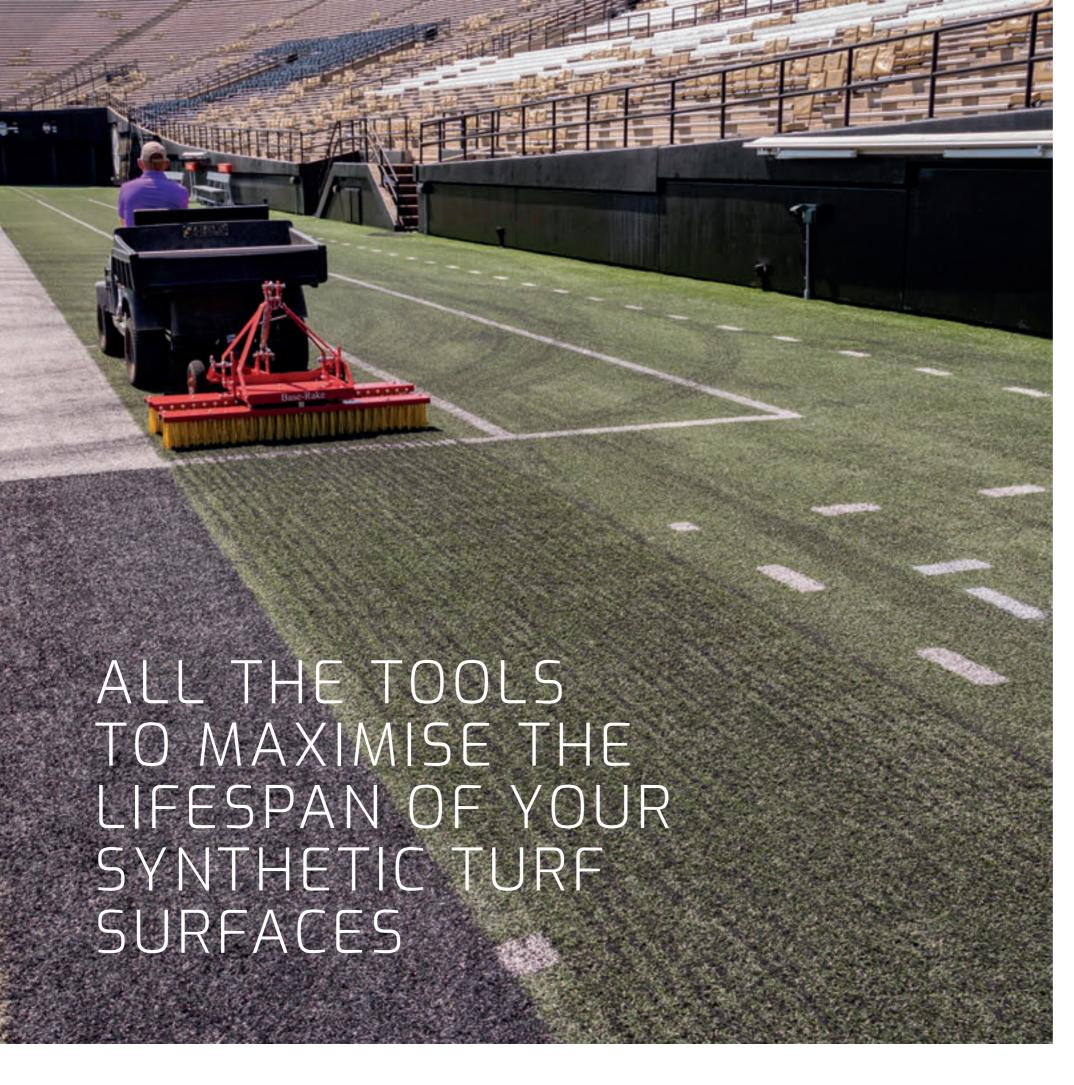








| | Laser-Grader 1500 dual pole | Laser-Grader 1500TPP dual pole | Laser-Grader 1800 dual pole | Laser-Grader 2400 |
|--------------------------------------|--------------------------------|-----------------------------------|--------------------------------|--------------------|
| SKU | 192.150.004 | 192.150.006 | 192.180.006 | 192.240.002 |
| Working width | 1.5 m (60") | 1.5 m (60") | 1.8 m (71") | 2.4 m (95") |
| Number of ripping tines | 6 | 6 | 8 | 7 |
| Working depth of ripping tines | 0-75 mm (1'-2.9") | 0-75 mm (1'-2.9") | 0-75 mm (1'-2.9") | 0-75 mm (1'-2.9") |
| Weight | 358 kg (790 lbs) | 406 kg (895 lbs) | 655 kg (1444 lbs) | 1528 kg (3369 lbs) |
| Tractor required | 18-30 hp | 18-30 hp | 20-50 hp | 50-150 hp |



The advantages of synthetic surfaces are well documented: usable in most weather, and playable twelve months of the year. However, all too often the care of these surfaces is overlooked because of the belief that they are maintenance-free. This misconception can often lead to problems in later life of the surface. A properly maintained surface can offer many years of trouble-free, safe use. Fibers must be vertical as much as possible to avoid unnecessary wear on the surface, and in turn, shortening the life of the investment. Also key is the removal of surface debris which if allowed to rot and make its way down to the bottom of the pile can have an adverse effect on playing characteristics and again will reduce the life expectancy of the surface. Redexim has a wide range of equipment for the maintenance of these surfaces whether it be sand-filled, sanddressed, or 3G, from simple brushing to the removal of infill material or collection of debris from the surface.

76


KEEPING YOUR SYNTHETIC SURFACE NEAT AND TIDY

The Speed-Clean is a high-speed synthetic turf cleaner. The paddle brush lifts litter and debris from the surface for collection while infill is re-distributed through the oscillating sieve. The unit features integrated tines and brush with an optional bogie wheel kit for towing.



Adjustable tines and brush

Tines and brush on rear can be lowered into work as required.



Easy to adjust depth control

The easy-to-adjust working depth control gives accurate and simple adjustment of the brush



Optional drawbar kit

Tow bar to allow use with any vehicle.





| | Speed-Clean 1000 | Speed-Clean 1700 |
|---------------------|----------------------|----------------------|
| SKU | 147.100.000 | 147.167.000 |
| Working width | 0.97 m (38") | 1.67 m (65.7") |
| Weight | 165 kg (365 lbs) | 220 kg (485 lbs) |
| Working depth range | 0 - 10 mm (0 - 0.4") | 0 - 10 mm (0 - 0.4") |
| Tractor required | 20 hp | 20 hp |




Adjustable rake tines to increase or decrease the aggression.



Soft brush option for regular maintenance.



Tow bar to allow use with any vehicle.



SMALL BUT MIGHTY

The Base-Rake with tines and brush is ideal for the intensive brushing and de-compaction of filled synthetic carpet systems. The front brush agitates and erects the pile before the tines de-compact the infill material prior to the rear brush preening and levelling the surface leaving it safe and open.





| | Base-Rake with brushes | Base-Rake with soft brushes |
|------------------|------------------------|-----------------------------|
| SKU | 162.150.000 | 162.150.004 |
| Working width | 1.5 m (59") | 1.5 m (59") |
| Weight | 76 kg (168 lbs) | 76 kg (168 lbs) |
| Number of tines | 50 | 50 |
| Type of brush | soft 2 mm brush | firm 3 mm brush |
| Tractor required | 16 hp | 16 hp |

78 Speed-Clean Base-Rake



powered brush lifts debris for collection while the oscillating sieve separates and returns any infill to pitch. An integrated vacuum system collects small particulate such as dust and hair in the washable bag.



Range of sieves avaliable for different surface types.



Rear hoppers can be lifted off individually for emptying.



Vacuum system with dust bag to collect fines and dust.






| | Verti-Top 1200 | Verti-Top 1800 | Verti-Top TB |
|----------------------------|------------------|-------------------------------------|------------------|
| SKU | 147.120.000 | 147.180.000 | 147.150.010 |
| Working width | 1.2 m (47.2") | 1.8 m (70.9°) | 1.45 m (59*) |
| Weight | 360 kg (794 lbs) | 440 kg (970 lbs) | 320 kg (706") |
| Sieve Options | | 3.2 mm / 4 mm / 5 mm / 5.5 mm / 6 m | nm |
| Working depth range | 0-26 mm (0-102") | 0-26 mm (0-102") | 0-26 mm (0-102") |
| Tractor / vehicle required | 25 hp | 25 hp | 18 hp |





Simple and accurate adjustment of working depth.



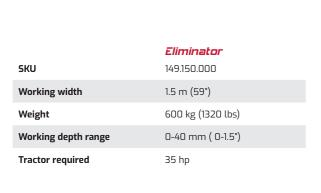
Paddle brush to extract, lift and throw material.

ELIMINATING WASTED TIME

The Eliminator utlises a rotary paddle brush to extract infill material from synthetic turf surfaces. The material is transferred to a conveyor belt for lifting and ejection into a receptacle. The working depth can be adjusted with precision to ensure the exact amount of infill is removed.



Adjustable conveyor speed to control the rate of material flow.







Optional draw bar kit

The draw bar kit allows the Combi-Groom to be towed by any vehicle without the need for a tractor.



Optional magnet

The optional magnet collects hazardous metallic objects to remove them from the surface.



DECOMPACT, REDISTRIBUTE AND LEVEL INFILL IN ONE

The Combi-Groom rakes levels and brushes synthetic turf surfaces in one pass. The magnetic system will collect and retain metallic detritus to leave de-compacted, level, and safe surface. The wheels allow for infinitely adjustable working depth to ensure results and performance.



A time-saving combi

SKU

Weight

Tine type

Working width

Tractor / vehicle required

Groom, brush and smooth in one-pass.







82 Eliminator Combi-Groom



BRUSH YOUR TURF YOUR WAY

The Verti-Comb 1800 has a combination of brushes arranged in multiple directions on the machine to give superior performance on range of surface types. The bristles work into the carpet pile to agitate infill and erect flat pile quickly. Available with a range of options to suit many applications.

Verti-Comb 1800

146.180.010 1.8 m (70.9")

150 kg (331 lbs)

30 hp

hydraulic or manual

SKU

Weight

Working width

Tractor required

Folding option (4000)





Optional hydraulic

The hydraulic folding kit allows the wing sections to be

raised and lowered from the

folding kit

operators seat.



THE PACKAGE TO DO IT ALL

The RTC Plus has been designed with regular in-house maintenance in mind. The easy to operate unit is powered by a 22 hp petrol engine while the underslung brush unfolds to a 273 cm (107") working width. The brush can be adjusted into work from the operator's seat while the RTC Plus can tow other machines.



Folding wings to allow access.



Easy to adjust height control.



Can tow other machines.

| | RTC Plus |
|---------------|-----------------------------------|
| | HIL Plus |
| SKU | 151.000.002 |
| Working width | 2.73 m (107") |
| Weight | 250 kg (551 lbs) |
| Folded width | 1.25 m (49*) |
| Engine | 22.4 hp Kawasaki Twin Cylinder |



84 Verti-Comb RTC Plus



SIMPLE AND EFFECTIVE

The proven Verti-Broom is constructed with efficiency and effectiveness in mind. The triangle design allows for the bristles to work into synthetic turf lifting flattened fibres and redistributing infill material to support the carpet pile.



Can be towed by a range of vehicles.



Three points to two from spreads wear and maximises brush lifespan.



| Optional transport wheels |
|--|
| The transport wheel kit allows the Verti-Broom |
| to be towed between sites with ease. |

| | Verti-Broom WB | Verti-Broom 1850 | Verti-Broom 2400 |
|----------------------------|----------------|------------------|------------------|
| SKU | 146.090.000 | 145.180.000 | 146.240.000 |
| Working width | 1 m (39.4") | 1.85 m (72.8") | 2.4 m (94.5") |
| Weight | 36 kg (79 lbs) | 57 kg (125 lbs) | 77 kg (169 lbs) |
| Tractor / vehicle required | n.a. | 10 hp | 10 hp |

MEASURING EQUIPMENT

TAKE THE GUESS WORK OUT OF YOUR INVESTMENT

The testing, reporting, and recording of the surface condition is crucial to monitoring the performance of the surface to ensure it matches player expectations and remains safe for all users.





Ball Roll / Rebound Tester

191.100.000

The Ball Roll Ramp is used to test the ball roll distance on a synthetic turf pitch. This will give an indication of the condition of the carpet fibres. The integrated drop tester is used to test the level of re-bound in the surface to give an indication of surface hardness.



Infill Thickness Tester

191.100.002

The Infill Depth Tester is used to measure the quantity of infill in a synthetic turf playing field. The three prongs are pressed into the surface to give an accurate of the infill depths reading on the easy to read scale. The measuring prongs are replaceable to ensure maximum longevity.



Penetrometer

291.000.011

The Penetrometer is the perfect scientific instrument for measuring compaction levels in the soil at all depths down to 600mm (24"). Constructed from high quality stainless steel and aluminium alloy for durability and accuracy. Hydraulic action gives a steady and consistent read out in all conditions.

Redexim® Headquarters

Redexim® BV Kwekerijweg 8 3709 JA, Zeist The Netherlands T: +31 (0)30 6 933 227 E: redexim@redexim.com

Redexim® UK

Unit 9 Weydown Road Ind Est Haslemere, Surrey GU27 1DW United Kingdom T: +44 (0)1428 661222 E: sales@redeximuk.com

Redexim® North America

427 W Outer Road Valley Park MO 63088 United States of America T: +1636.825.8300 E: sales@redeximna.com

Redexim® Australia

Gold Coast, Queensland Australia T: +61 458096678 E: d.scullion@redexim.com

www.redexim.com

Follow us: 🕞 🗶 😝 🎯 🛅



